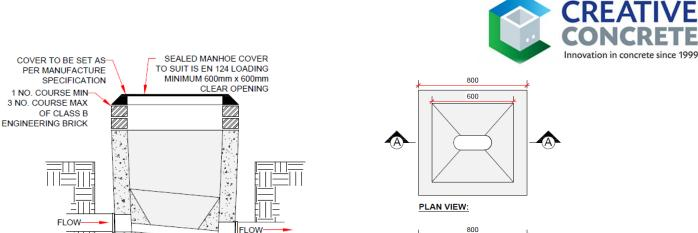
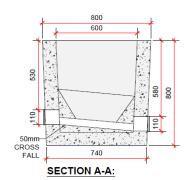
**SECTION A-A:** 

## Uisce Éireann Florite STD-WW-13






## **CONFIDENCE IN CONCRETE**

REFER TO DRAWING STD-WW-07 FOR BACKFILL AND

BEDDING DETAILS



	5-5
TECHNICAL DATA	
Mechanical Resistance	Vertical Strength 400kN
Weight	770KG
Opening Size	(LN x WN) 600mm, 600mm Square
Watertightness	No Leakage of joint or unit at 30kPa
Durability	Adequate for normal serviceability conditions

FEATURES	
Integrated Duct Openings 110/160	
Manufactured to the highest standards.	
Steel Reinforced	
Integrated Steps	
Integrated Lifting pins	
REV_03	

All Products are manufactured in compliance with EN 1917:2002&AC:2008 Concrete Manholes and Inspection Chambers Un-Reinforced, Steel, Fibre, And Reinforced. The information contained in this TDS was up to date at time of going to print. Profiles, sizes, weights are given as an indication only. The manufacturer reserves the right to modify these at any time without notice.







